Ministry of Labour & Employment





All-India Consumer Price Index Numbers for Agricultural and Rural Labourers – November, 2023

Posted On: 21 DEC 2023 10:47AM by PIB Delhi

The All-India Consumer Price Index Number for Agricultural Labourers and Rural Labourers (Base: 1986-87=100) for the month of November, 2023 increased by 12 points and 11 points respectively to stand at 1253 and 1262 points respectively. The major contribution towards rise in the general index of Agricultural Labourers and Rural Labourers came from food group to the extent of 10.85 and 10.50 points respectively mainly due to increase in prices of rice, wheat atta, pulses, onion, turmeric whole, garlic, mixed spices, etc.

There has been an upward trend in the index across all the states except West Bengal (both CPI-AL and CPI-RL indices decreased) and Himachal Pradesh (the CPI-AL index decreased).

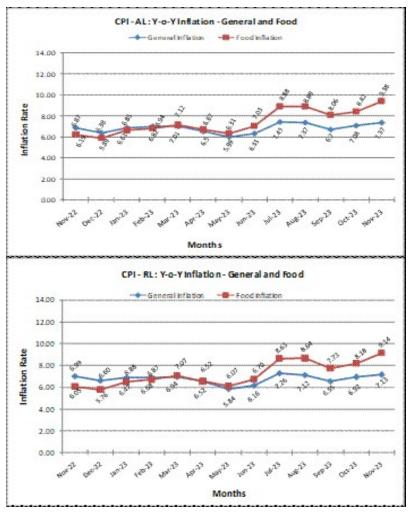
In the case of Agricultural Labourers, it recorded an increase of 1 to 10 points in 11 States, 11 to 20 points in 4 states and an increase of more than 20 points in 3 states. Tamil Nadu with 1453 points topped the index table whereas Himachal Pradesh with 958 points stood at the bottom.

In the case of Rural Labourers, it recorded an increase of 1 to 10 points in 11 states, 11 to 20 points in 5 states and an increase of more than 20 points in 3 states. Andhra Pradesh and Tamil Nadu with 1439 points each topped the index table whereas Himachal Pradesh with 1015 points stood at the bottom.

Among states, the maximum increase for CPI-AL was experienced by Maharashtra of 27 points which was mainly driven by the increased prices of jowar, rice, wheat atta, tapioca, arhar dal, onion and sugar etc. For CPI-RL, Andhra Pradesh and Tamil Nadu saw an increase of 24 points each, mainly driven by increase in prices of rice, jowar, ragi, fish fresh, onion, arhar dal, vegetables and fruits (especially brinjal, tomato and lady finger) etc. West Bengal experienced the maximum decrease of 14 points for both CPI-AL and CPI-RL due to fall in prices of rice, ginger, chilly green, vegetables and fruits (especially brinjal & lady finger), firewood etc.

Point to point rate of inflation based on the CPI-AL and CPI-RL stood at 7.37% and 7.13% in November, 2023 compared to 7.08% and 6.92% respectively in October, 2023 and 6.87% and 6.99% respectively during the corresponding month of previous year. Similarly, food inflation stood at 9.38% and 9.14% compared to 8.42% and 8.18% respectively in October, 2023 and 6.19% & 6.05% respectively during the corresponding month of previous year.

Press Information Bureau

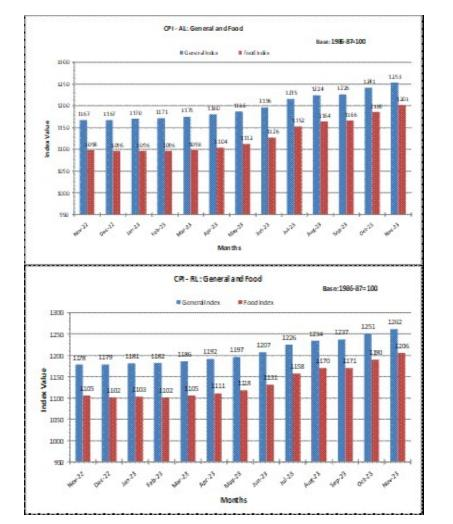


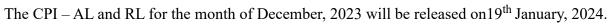
All-India Consumer Price Index Number (General & Group-wise):

Group	Agricultural Labourers		Rural Labourers	
	October, 2023	November, 2023	October, 2023	November, 2023
General Index	1241	1253	1251	1262
Food	1185	1201	1190	1206
Pan, Supari, etc.	2009	2020	2019	2030
Fuel & Light	1308	1307	1299	1299
Clothing, Bedding &Footwear	1266	1268	1315	1317

Press Information Bureau

Miscellaneous	1277	1281	1282	1285	





MJPS/NSK

(Release ID: 1989001) Visitor Counter : 1614

Read this release in: Tamil , Urdu , Hindi , Marathi